


MONTHLY INVESTMENT REPORT (unaudited)
November 30, 2013

HARRIS COUNTY DEPARTMENT OF EDUCATION (HCDE)

and

HCDE PUBLIC FACILITY CORPORATION (PFC)





MONTHLY INVESTMENT REPORT (unaudited) PURPOSE OF REPORT

- State compliance with state law, HCDE policy and investment strategy.
 Texas Government Code, Section 2256, <u>Public Funds Investment Act</u>; and HCDE CDA (LEGAL) and CDA (LOCAL), <u>Other Revenues: Investments</u>
- Describe investment position at report date.
 HCDE Portfolio by Investment Type
 PFC Portfolio by Investment Type
- State account or fund for each investment asset.
 HCDE Investment Earnings Reports
 PFC Investment Earnings Reports
- State book and market value for each investment asset at beginning and end of the period [quarter].
 HCDE Inventory Report
 PFC Inventory Report
- Present a summary statement for each pooled fund group, including beginning market value; additions
 and changes to market value during the period [quarter]; and ending market value.

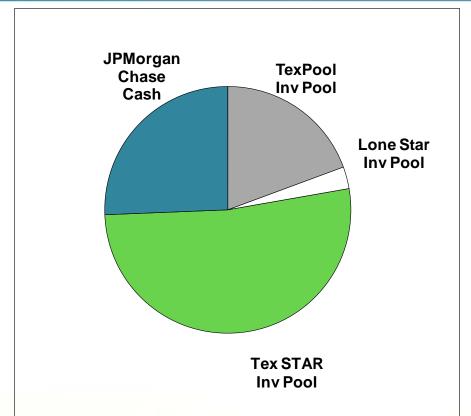
HCDE Inventory Report PFC Inventory Report

MONTHLY INVESTMENT REPORT (unaudited) INVESTMENTS BY FUND BY TYPE AT November 30, 2013



INVESTMENT TYPE	(a) GENERAL FUND	(b) RETIREMENT LEAVE FUND	(c) AGENCY FUNDS	(d) TOTAL HCDE (a) + (b) + (c)	(e) PUBLIC FACILITY CORP	(f) TOTAL FUNDS (d) + (e)
Lone Star Investment Pool	502,018	-	-	502,018	O	502,018
TexPool Investment Pool	2,528,151	866,013	-	3,394,164	0	3,394,164
TexSTAR Investment Pool	11,754,259	-	-	11,754,259	0	11,754,259
Bank-Cash	3,513,452	-	30,373	3,543,825	1,021,733	4,565,558
Totals:	18,297,879	866,013	30,373	19,194,265	1,021,733	20,215,998

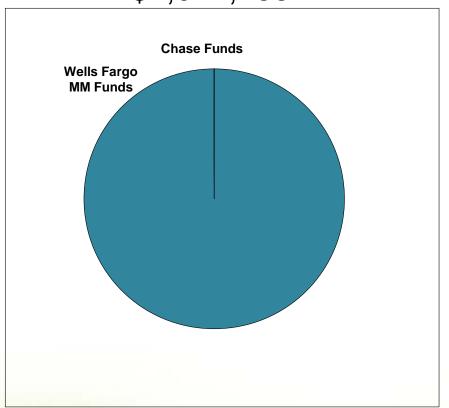
MONTHLY INVESTMENT REPORT (unaudited) HCDE Portfolio by Investment Type at November 30, 2013 \$19,194,265



HCDE					
INVESTMENT TYPE	AMT INVESTED	% OF TOTAL			
Bank Money Market Fund Sweep	\$3,543,825	18%			
Investment Pools	\$15,650,440	82%			

MONTHLY INVESTMENT REPORT (unaudited) HCDE Portfolio by Investment Type at November 30, 2013

\$1,021,733



HCDE PFC						
INVESTMENT TYPE AMT % OF TOTAL INVESTED						
Bank Money Market Fund Sweep	\$1,021,733	100%				



MONTHLY INVESTMENT REPORT (unaudited) Investment Portfolio Comparison

November 30, 2012 vs. November 30, 2013

	2012	2013	\$ CHANGE FROM A YEAR AGO *	% CHANGE FROM A YEAR AGO
HCDE:				
Lone Star Inv. Pool	501,613	502,018	\$405	0%
TexSTAR Inv. Pool	10,129,666	11,754,259	\$1,624,592	16%
TexPool Inv. Pool	3,391,592	3,394,164	\$2,572	0%
Bank – Sweep & Checking	2,098,474	3,543,825	\$1,445,351	69%
Totals:	\$16,121,345	\$19,194,265	\$3,072,920	19%
HCDE PUBLIC FACILITY CORPORATION:	1,048,577	1,021,733	(\$26,844)	-1%
Totals:	\$17,169,922	\$20,215,998	\$3,046,076	18%

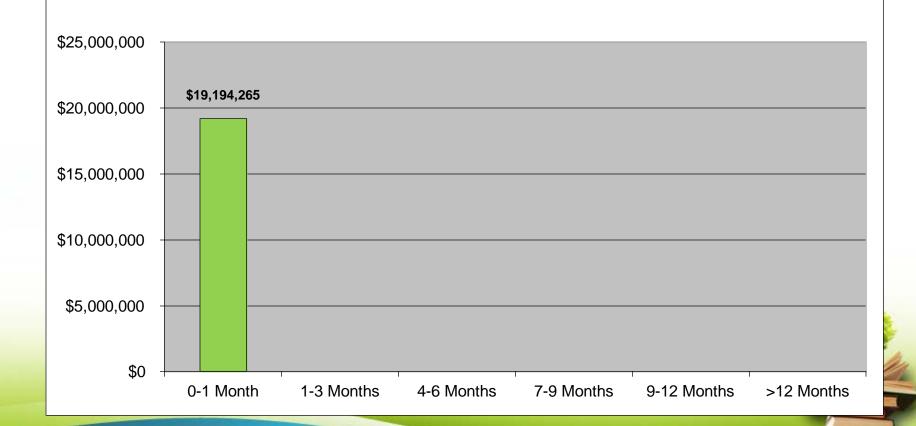
^{*} Note: This column is the comparison of the portfolio from one year ago to this year. The change represents the net additions, deletions, or withdrawals for the period.



MONTHLY INVESTMENT REPORT (unaudited)



General Fund Portfolio by Maturity Dates \$19,194,265 As of November 30, 2013



MONTHLY INVESTMENT REPORT (unaudited) Investment Portfolio at November 30, 2013

HCDE: Book Value	\$19,194,265
Market Value	\$19,194,265
Unrealized Gain/(Loss) *	(\$0)
Fiscal Year-to-Date Earnings, HCDE Funds:	\$1,834
HCDE PFC: ■ Book Value	\$1,021,733
■ Market Value	\$1,021,733
Unrealized Gain/(Loss) *	(\$0)
 Fiscal Year-to-Date Earnings, HCDE PFC Funds: 	\$0

* The loss will not be realized if HCDE holds investments until maturity.

MONTHLY INVESTMENT REPORT (unaudited) Summary Report at November 30, 2013

Beginning Book Value	\$20,228,293
Beginning Market Value	\$20,228,293
Beginning Weighted Average to	4 Day
Maturity	l 1 Day
Ending Book Value	\$19,194,265
Ending Market Value	\$19,194,265
Earnings for Period	\$552
Change in Book Value	(\$1,034,028)
Change in Market Value	(\$1,034,028)
Ending Weighted Average to Maturity	1 Day
Period Average Yield	0.045%
Period Average Benchmark **	0.081%

MONTHLY INVESTMENT REPORT (unaudited) Investment Interest Rates and Yields Earned FY2012-13 Compared to FY2013-14

	BANK %		INV PO	OLS %	U S AGE	NCIES %	COMM P	APER %
	FY13	FY14	FY13	FY14	FY13	FY14	FY13	FY14
SEP	.01	.10	.0917	.0406	-	-	-	-
OCT	.01	-	.1018	.0407	-	-	-	-
NOV	-	1	.0918	.0406	-	-	-	-
DEC	-	ı	.1016	-	-	-	-	-
JAN	-	ı	.0810	-	-	-	-	-
FEB	-	ı	.0810	-	-	-	-	-
MAR	-	-	.1012	-	-	-	-	-
APR	-	-	.1011	-	-	-	-	-
MAY	-	-	.0610	-	-	-	-	-
JUN	-	-	.0610	-	-	-	-	And the second
JUL	-	-	.0510	-	-	-	-	
AUG	-	-	.0410		-	-		

Q & A

I certify that the foregoing information is true and accurate to the best of my knowledge.

/s/ Jesus Amezcua, Assistant Superintendent

/s/ Rosa Maria Torres, Chief Accounting Officer

/s/ Teresa Coronado, Budget Analyst

/s/ John Weber, Accounting, Reporting and Compliance Officer



